SERIES B VALVES



AIR VALVES FOR INDUSTRY SINCE 1949





Two-Way Types for bleeding pilots of larger valves, for bleeding cylinders or small pressure systems, operating air tools or motors, opening or closing air lines. **Three-Way Types** for controlling pilots or diaphragms of larger valves or small cylinders...or any pressure system that is alternately pressurized and exhausted. **Service:** Pneumatic-vacuum to 200 psi (14 bar). Two-way can be used for hydraulic pressures to 500 psi.





Versa exercises diligence to assure that information contained in this catalog is correct, but does not accept responsibility for any errors or omissions. Versa also reserves the right to change or delete data or products at any time without prior notification. To be sure the data you require is correct, consult factory.

- Pilot, Manual, and Mechanical Actuation
- Plunger travels only 3/16"
- Full 3/16" Flow Area
- All Brass Bodies and Stainless Steel Plunger
- Service: Pneumatic-vacuum to 200 psi. Two-way can be used for hydraulic pressures to 500 psi.
- Leakproof: Uses standard "O" ring seals;
 fluorocarbon and low temperature seals available
- High C_v; (Normally Closed: 0.6, Normally Open: 0.5)
- Available with 1/8" NPT Threaded Ports in Valve Body or with Gasketed Ports for Subplate or Manifold Mounting. (See page 7)

Note: All Series "B" valves utilize the basic design and parts of the button-operated types shown below. Basic dimensions and parts lists shown on page 7. Those parts listed and dimensions shown for specific valve types, are required in addition to or in place of the basic parts and dimensions shown on page 7.

PLAIN BUTTON







Panel Mounting

WITHOUT GUARD: For palm, finger, knee, or straight-line mechanical operation. Can also be cam actuated if cam rise is gradual. Aluminum button is 3/16" above valve body, the distance required for full actuation. Nominal operating force is 3.75 lb. + .05 times line pressure.

	Normall	y Closed	Normally Open			
Without Button Guard			Panel Mtg.	Not Panel Mtg.		
TWO-WAY	BIK-2209-P	BIK-2209	BIK-2207-P	BIK-2207		
THREE-WAY	BIK-3209-P	BIK-3209	BIK-3207-P	BIK-3207		

Suffix Options:

- —67 Stainless steel button
 - —68 Mtg. holes clear #10 screw
- —155 Fluorocarbon seals
- -167 Body (and nuts where applicable), brass internals and aluminum button electroless nickel plated.
 - Strong spring for applications with marginal lubrication.



WITH GUARD: For fingertip or straight-line mechanical operation. Button is flush with extended guard to protect against accidental actuation. Aluminum button travels 3/16" for full actuation. Nominal operating force is 3.75 lb. + .05 times line pressure.

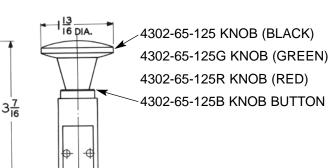
	Normall	y Closed	Normally Open			
With Button Guard			Panel Mtg.	Not Panel Mtg.		
TWO-WAY	BIK-2208-P	BIK-2208	BIK-2206-P	BIK-2206		
THREE-WAY	BIK-3208-P	BIK-3208	BIK-3206-P	BIK-3206		

- —67 Stainless steel button
- —68 Mtg. holes clear #10 screw
- —155 Fluorocarbon seals
- —167 Body (and nuts where applicable), brass internals and aluminum button electroless nickel plated.
- —S Strong spring for applications with marginal lubrication.



PALM BUTTON





Large-diameter black plastic button is standard, for comfortable operation. Green Knob or Red Knob is available. See suffix options below. Nominal operating force is 3.75 lb. + .05 times line pressure.

	Normally	/ Closed	Normal	ly Open	
		Not		Not	
Palm Button	Panel Mtg.* Panel Mtg.		Panel Mtg.*	Panel Mtg.	
TWO-WAY	BIK-2208-P-25B	BIK-2208-25B	BIK-2206-P-25B	BIK-2206-25B	
THREE-WAY	BIK-3208-P-25B	BIK-3208-25B	BIK-3206-P-25B	BIK-3206-25B	

Green knob or red knob is available. See Suffix options below.

Suffix Options:

-25BG Green Knob

—25BR Red Knob

—67 Stainless steel button—68 Mtg. holes clear #10 screw

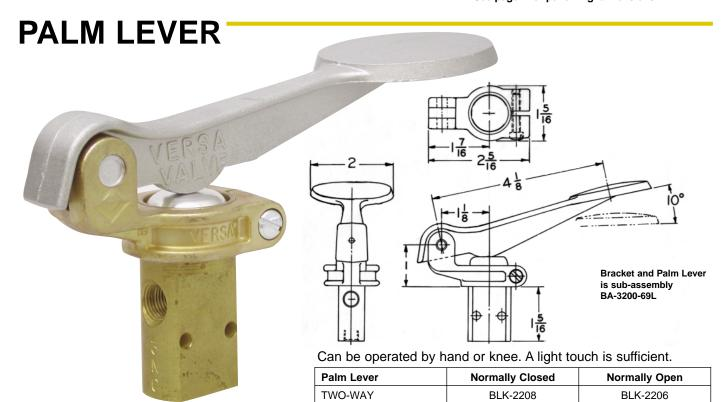
—155 Fluorocarbon seals

—167 Body (and nuts where applicable), brass internals and aluminum button 2209-03-25B are

electroless nickel plated.

Strong spring for applications with marginal lubrication.

*See page 7 for panel Mtg. dimensions.



THREE-WAY Suffix Options:

- -67 Stainless steel button
- -68 Mtg. holes clear #10 screw
- —155 Fluorocarbon seals
- Body, brass internals, and aluminum button are electroless nickel plated.
- Strong spring for applications with marginal lubrication.

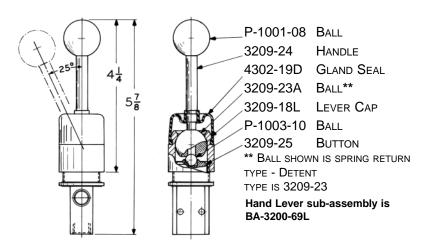
BLK-3208



BLK-3206

HAND LEVER





Light force, offsetting the handle 25° from vertical, is sufficient to operate

SPRING RETURN: Remains actuated only while handle is held in offset position.

Hand Lever (Spring Return)	Normally Closed	Normally Open
TWO-WAY	BHS-2208	BHS-2206
THREE-WAY	BHS-3208	BHS-3206

DETENTED: Once offset, handle will stay in position, springs back when pushed slightly out of position.

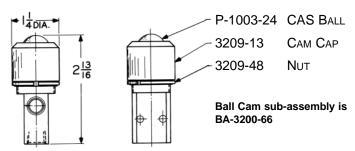
Hand Lever (Detented)	Normally Closed	Normally Open
TWO-WAY	BHK-2208-S	BHK-2206-S
THREE-WAY	BHK-3208-S	BHK-3206-S

Suffix Options:

- -68 Mtg. holes clear #10 screw
- -155 Fluorocarbon seals
- —167 Body, brass internals, lever cap are electroless nickel plated.
- —S Strong spring for applications with marginal lubrication. Std on detented type.

BALL CAM





Can be operated by a cam or machine member from any angle, but pressure angle should not exceed 20° from vertical center line. Cam follower is hardened chrome alloy steel.

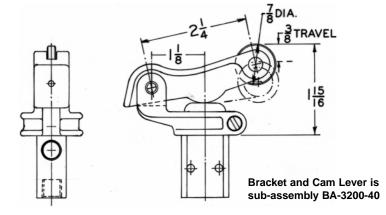
Ball Cam	Normally Closed	Normally Open
TWO-WAY	BIK-2208-66	BIK-2206-66
THREE-WAY	BIK-3208-66	BIK-3206-66

- -68 Mtg. holes clear #10 screw
- -155 Fluorocarbon seals
- —167 Body, brass internals, cam cap are electroless nickel plated.
- Strong spring for applications with marginal lubrication.



CAM LEVER





Actuated by cam movement in either direction. Cam follower is hardened.

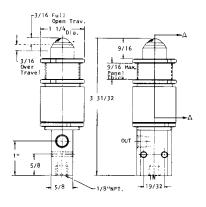
Cam Lever	Normally Closed	Normally Open
TWO-WAY	BCK-2208	BCK-2206
THREE-WAY	BCK-3208	BCK-3206

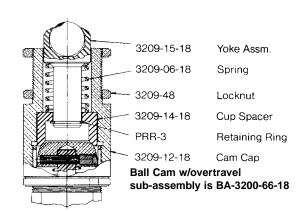
Suffix Options:

- -67 Stainless steel button
- -68 Mtg. holes clear #10 screw
- —155 Fluorocarbon seals
- —167 Body, brass internals, bracket and aluminum button are plated with electroless nickel.
- —S Strong spring for applications with marginal lubrication.

BALL CAM WITH OVERTRAVEL







Can be operated by a cam or machine member. Has 3/16" overtravel after full actuation. This valve can be panel mounted. Pressure angle should not exceed 15° from vertical center line. Cam follower is hardened 430F stainless steel.

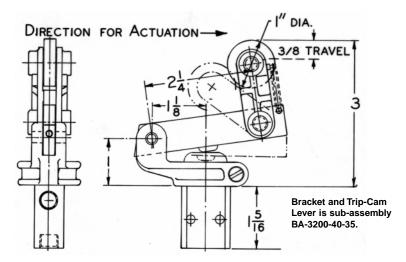
Ball Cam With Overtravel	Normally Closed	Normally Open
TWO-WAY	BIK-2208-66-18	BIK-2206-66-18
THREE-WAY	BIK-3208-66-18	BIK-3206-66-18

- -68 Mtg. holes clear #10 screw
- —155 Fluorocarbon seals
- —167 Body, brass internals, cam cap are electroless nickel plated.
- —S Strong spring for applications with marginal lubrication..



TRIP-CAM LEVER





Actuated by cam travel in one direction only. Overriding device prevents actuation on return stroke. Cam follower is hardened.

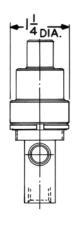
Trip-Cam Lever	Normally Closed	Normally Open
TWO-WAY	BCK-2208-35	BCK-2206-35
THREE-WAY	BCK-3208-35	BCK-3206-35

Suffix Options:

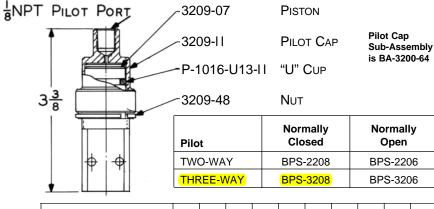
- -67 Stainless steel button
- -68 Mtg. holes clear #10 screw
- -155 Fluorocarbon seals
- Body, brass internals, bracket and aluminum button are plated with electroless nickel.
- Strong spring for applications with marginal lubrication.

PILOT





Controlled by a low-pressure signal applied to a small pilot piston integrated into the valve. This actuates the valve. When the pressure is exhausted, the valve returns to the unactuated position. Pilot medium is separate from medium being controlled.

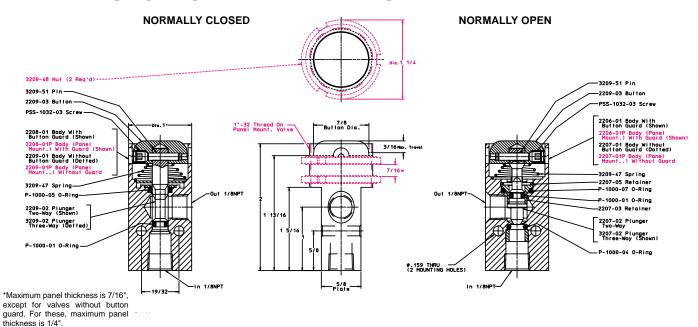


Minimum Pilot Pressure required for Actuation (PSI)	18	20	22	24	26	28	30	32	34	36	
If Inlet Pressure (PSI) is	0-20	40	60	80	100	120	140	160	180	200	ĺ

- -68 Mtg. holes clear #10 screw
- -155 Fluorocarbon seals
- -67 Brass and stainless steel internals -167 Body, brass internals, pilot cap are electroless nickel plated.
 - Strong spring for applications with marginal lubrication. Increases pilot pressure by 45%.



BASIC VALVE DIMENSIONS AND PARTS

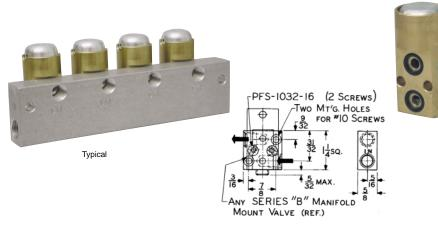


Repair Kits								
<u>itopan</u>	Basic Valve	Kit	Fluorocarbon Valv	e Kit				
	Manual & Mechanical	Pilot	Manual & Mechanical	Pilot				
2 way, NO	B-2207	B-2207-P	B-2207-155	B-2207-P-155				
2 way, NC	B-2209	B-2209-P	B-2209-155	B-2209-P-155				
3 way, NO	B-3207	B-3207-P	B-3207-155	B-3207-P-155				
3 way, NC	B-3209	B-3209-P	B-3209-155	B-3209-P-155				

MANIFOLD MOUNTING TYPE

Any of the standard Series "B" Valves can be supplied for manifold mounting. Gasketed ports are provided on one of the flats of the body. Valves can be grouped on a common multiple manifold, as shown below. A common inlet supplies all valves on the manifold. Custom designs are also available.

Consult factory for information about types of multiple manifolds available.











IF YOU HAVEN'T FOUND THE VALVE YOU NEED, YOU HAVEN'T ASKED US.

Versa Valves... designed, built, and tested to meet your air requirements.

SERIES "B" VALVES:

1/8" NPT, 3/16" (4.7mm) Orifice. Two- & Three-Way. Brass & SS Construction. Manual, Pilot & Cam Actuation. Pneumatic Service Vacuum to 200 psi (14 Bulletin B.

SERIES "B-316", "B-900" & "B-550" VALVES FOR PANEL BUILDERS:

Suitable for Offshore, Process Control. Material Specs Meet NACE MR-01-75. Fluorocarbon Seals. 1/4" NPT, 3/16" (5mm) Orifice. Three-Way. Solenoid/Pilot, Remote Pilot, Mechanical, Manual & Many Special Actuators. Main Supply Reset Valves; First Out Indicating Valves. Pneumatic Service Vacuum to 200 psi (14 bar). Bulletin B316.

SERIES "C" VALVES:

10-32 (M5), 1/8" NPT or G1/8, 1/4" NPT or G1/4, 0.6 to 7mm Orifice. Three- & Four-Way, Multi-purpose. Individual Mount, Stacking, or Manifold Mounted. Aluminum, SS & Resin Construction. Solenoid/Pilot, Pilot, Manual & Mechanical Actuation. Pneumatic Service Vacuum to 115 psi (8 bar). Bulletin C.

SERIES "E" VALVES:

1/8" NPT & 1/4" NPT. 1/32" (0.8mm) thru 1/4" (6.4mm) Orifice. Two- & Three-Way, Directional, Multi-Purpose. Sideported, and Manifold Mounted. SS or Aluminum Construction. Direct Solenoid Actuation, including

LOW WATT. Pneumatic & Hydraulic Service Vacuum to 500 psi (35 bar). Bulletin E

SERIES "K" VALVES:

Compact Air Management System.1/4" NPT or G1/4, 4.7mm & 6.5mm Orifice. Two-,Three-,Four- & Five-Way, Selector, Diverter. Manifold Mounted, Integrated Circuitry. Aluminum Construction. Fluorocarbon Seals. Solenoid/Pilot, Remote Pilot, Cam & Manual Actuation. Pneumatic Service Vacuum to 175 psi

Bulletin K.



SERIES "L-MINI" VALVES:

1/8" NPT, 9/64" (3.6mm) Orifice. Two- & Three-Way. Replace Electrical Limit Switches. Hand, Cam & Panel Actuators. Aluminum & SS Construction. Pneumatic Service Vacuum to 200 psi (14 bar). Bulletin L-Mini.

SERIES "V" & "T" VALVES:

1/8" thru 1-1/4" NPT or G, Full Ported. Two-, Three-, Four- & Five-Way, Selector, Diverter. All types of Actuation. Forged Brass Construction. Pneumatic Service Vacuum to 200 psi (14 bar), Hydraulic Service to 500 psi (35 bar).

SERIES "V-316" STAINLESS STEEL VALVES:

Suitable for Offshore, Process Control. Material Specs Meet NACE MR-01-75. Fluorocarbon Seals. 1/4", 3/8", 1/2" NPT, Full Ported. Two-, Three-, Four-& Five-Way. Selector. Diverter. All Types of Actuation. Pneumatic Service Vacuum to 200 psi (14 bar). Bulletin V316.

SOLENOID VALVES FOR THE PROCESS CONTROL INDUSTRY:

Complete Range of Stainless Steel, Brass or Aluminum Constructed Valves, 1/8 NPT through 1 NPT. Direct NAMUR Mount & Bodyported Styles. Latching Manual Reset, Lockout Valves, Redundant Valves Bulletin PCq

ACCESSORIES:

Shuttle Valves, Bleed Control Valves, Dust Excluders, Foot Guards, Bleed Valves, Quick Exhaust Valves, Status Indicators. Bulletin ACC.

WARNINGS REGARDING THE DESIGN APPLICATION, **INSTALLATION AND SERVICE OF VERSA PRODUCTS**

The warnings below must be read and reviewed before designing a system utilizing, installing, servicing, or removing a Versa product. Improper use, installation or servicing of a Versa product could create a hazard to personnel and property.

DESIGN APPLICATION WARNINGS

Versa products are intended for use where compressed air or industrial hydraulic fluids are present. For use with media other than specified or for non-industrial applications or other applications not within published specifications, consult Versa.

Versa products are not inherently dangerous. They are only a component of a larger system. The system in which a Versa product is used must include adequate safeguards to prevent injury or damage in the event of system or product failure, whether this failure be of switches, regulators, cylinders, valves or any other system component. System designers must provide adequate warnings for each system in which a Versa product is utilized. These warnings, including those set forth herein, should be provided by the designer to those who will come in contact with the

Where questions exist regarding the applicability of a Versa product to a given use, inquiries should be addressed directly to the manufacturer. Confirmation should be obtained directly from the manufacturer regarding any questioned application prior to proceeding.

INSTALLATION, OPERATION AND SERVICE WARNINGS

Do not install or service any Versa product on a system or machine without first depressurizing the system and turning off any air, fluid, or electricity to the system or machine. All applicable electrical,

mechanical, and safety codes, as well as applicable governmental regulations and laws must be complied with when installing or servicing a Versa product.

Versa products should only be installed or serviced by qualified, knowledgeable personnel who understand how these specific products are to be installed and operated. The individual must be familiar with the particular specifications, including specifications for temperature, pressure, lubrication, environment and filtration for the Versa product which is being installed or serviced. Specifications may be obtained upon request directly from Versa. If damages should occur to a Versa product, do not operate the system containing the Versa product. Consult Versa for technical information.

LIMITED WARRANTY DISCLAIMER AND I IMITATION OF REMEDIES

Products sold by Versa are warranted to be free from defective material and workmanship for a period of ten years from the date of manufacture, provided said items are used in accordance with Versa specifications. Versa's liability pursuant to that warranty is limited to the replacement of the Versa product proved to be defective provided the allegedly defective product is returned to Versa or its authorized distributor.

Versa provides no other warranties, expressed or implied, except as stated above. There are no implied warranties of merchantability or fitness for a particular purpose. Versa's liability for breach of warranty as herein stated is the only and exclusive remedy and in no event shall Versa be responsible or liable for incidental or consequential damages

Versa Products Company, Inc., 22 Spring Valley Road, Paramus, New Jersey, USA 07652 • TEL: 201/843-2400 FAX: 201/843-2931 Versa BV., Prins Willem Alexanderlaan 1429, 7312 GB Apeldoorn, The Netherlands • TEL: +01131-55-3681900 FAX: +01131-55-3681909

