



Neo-Dyn® Series 132P Pressure Switch/Internal Adjustment

Compact adjustable pressure switch for low to mid-range process applications. Efficient Nega-Rate® Belleville disc spring for set point stability and vibration resistance. Stainless steel wetted materials and hermetically sealed, explosion-proof electricals make this switch ideally suited for hazardous and corrosive media or environments.

Operating Pressure Data									
Adjustable Range Number	Adjustable Set Point Range		Deadband	Maximum Recommended	Proof				
	Increasing	Decreasing	(approximate)	System Pressure	Pressure				
8	3 to 30	1 to 28	2	1350	2000				
9	20 to 80	15 to 75	5	1350	2000				
0	80 to 130	67 to 117	13	1350	2000				
1	50 to 250	30 to 230	20	5000	7500				
2	200 to 400	175 to 375	25	5000	7500				
4	375 to 725	330 to 680	45	5000	7500				
6	700 to 1500	620 to 1420	80	6300	7500				
7	1500 to 2300	1400 to 2200	100	6300	7500				

All values given in psig.

Standard Specifications

Electrical Connection

1/2 NPT male conduit connection with PVC insulated 18 AWG, 18" long leads

Pressure Connection

1/4 NPT Female

Temperature Range*

Ambient: -40°F to +180°F

 $(-40^{\circ}C \text{ to } + 82^{\circ}C)$

Media: -40°F to +250°F $(-40^{\circ}\text{C to} + 121^{\circ}\text{C})$

* Temperature limits change with O-Ring selection. See Electrical Assembly specification sheet for Temperature Class Ratings.

Adjustment

Internal, slotted adjustment nut with range scale

Shipping Weight

Approximately 20 ounces



Ordering Sequence — Select desired option for each category

OPTIONS

Wetted Material

316 stainless steel port and diaphragm, Buna-N O-Ring

316 stainless steel port and diaphragm heliarc welded

Adjustable Range

Λuj	ustable Italiye					
8	1 psig dec.	to	30 psig inc.	(0.1 bar dec.	to	2.1 bar inc.)
9	15 psig dec.	to	80 psig inc.	(1.0 bar dec.	to	5.5 bar inc.)
0	67 psig dec.	to	130 psig inc.	(4.6 bar dec.	to	9.0 bar inc.)
1	30 psig dec.	to	250 psig inc.	(2.1 bar dec.	to	17.2 bar inć.)
2	175 psig dec.	to	400 psig inc.	(12.1 bar dec.	to	27.6 bar inc.)
4	330 psig dec.	to	725 psig inc.	(22.8 bar dec.	to	50.0 bar inc.)
6	620 psig dec.	to	1500 psig inc.	(42.7 bar dec.	to	103.4 bar inć.)
7	1400 psia dec	. to	2300 psig inc.	(96.5 bar dec.	to	158.6 bar inc.)

Electrical Form

C 11 amp, ¼ hp at 125 or 250 VAC; 5 amp resistive, 3 amp inductive at 28 VDC; .5 amp resistive at 125 VDC
CC 11 amp, ¼ hp at 125 or 250 VAC; 5 amp resistive, 3 amp inductive at 28 VDC; .5 amp resistive at 125 VDC

Enclosure

Explosion proof, hermetically-sealed electrical assembly, leads factory sealed, P/N 057-0770 (C Form) and P/N 057-0771 (CC Form); **Underwriters' Laboratories, Inc.** listed (File E56677), **CSA International** certified (File LR34146), and **Factory Mutual** approved (File J.I.1R5A9.AE) for Division 1 and 2; Class I, Groups A, B, C and D; Class II, Groups E, F and G Hazardous Locations; NEMA Type 7 and 9.

Miscellaneous

Epoxy paint exterior — extra protection for severe environments Viton O-Ring

EPR O-Ring

7/16" - 20 SAE Female Port

1/2 NPT Female Port

Stainless steel body

3/4 NPT conduit box with terminal strip (Groups C & D only, not available with N option)

Annealed stainless steel port screws for H₂S environments — Consult factory for reduced system and proof pressure ratings

Gold electrical contacts for extremely low current applications

ATEX approval with CE Mark

Cleaned for Oxygen Service

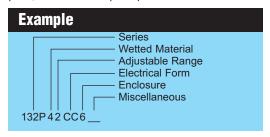
72" Electrical free leads

cial (Consult representative or factory)

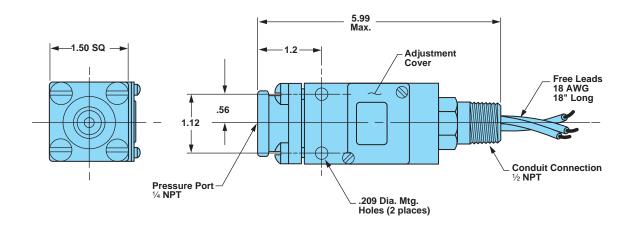
Non-catalog adjustable range and/or set point, deadband and proof pressure

Ordering Procedure

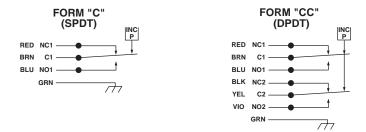
- When factory presetting is desired, stipulate set point, increasing or decreasing
- Insert available option number or letter designation as required



Envelope Dimensions



Electrical Form



Basic Principles of Design

