December 2004

Type *D2 FloPro*[™] Control Valve

The Type *D2 FloPro* ™ control valve (figure 1) is a compact, rugged valve designed for on-off control. This valve is ideal for use as a dump valve on gas separators and scrubbers. It is also well suited for other high pressure applications in natural gas production, compression, and processing. The Type *D2 FloPro* valve has threaded end connections and is available in a 1-inch globe style or angle style body.

Note

Fisher does not assume responsibility for the selection, use, or maintenance of any product. Responsibility for proper selection, use, and maintenance of any Fisher product remains solely with the purchaser and end-user.

Features

- Field-Selectable Flow Rates—The FloPro feature allows easy setting of 0.25, 0.375, and 0.5 inch flow rates, eliminating the need for more than one port size. See figure 3.
- Two Valve Body Styles— The Type *D2* FloPro control valve is available in both globe and angle style construction, see figure 1. The angle style allows for direct tank mounting.
- Erosive Service Trim—The valve plug and seat ring are constructed from solid R30006 (Alloy 6), providing excellent wear capability for erosive service and longer trim life.
 - ENVIRO-SEAL® D2 Packing System—

The ENVIRO-SEAL *D2* packing system provides an improved stem seal to prevent the loss of valuable or hazardous process fluids or gases. It features live-loading, providing reduced packing maintenance.



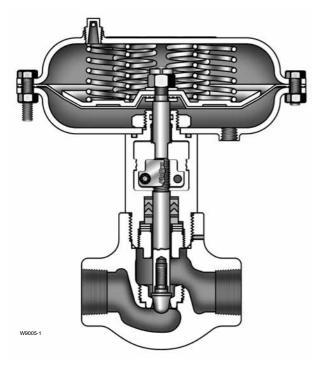
GLOBE STYLE

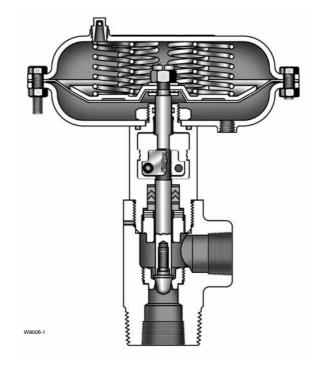


Figure 1. Type D2 FloPro Control Valve









GLOBE STYLE AIR-TO-OPEN

ANGLE STYLE AIR-TO-OPEN

Figure 2. Type D2 FloPro Constructions

- NACE MR0175 Service-Ready—NACE trim is the standard construction for the *D2 FloPro* control valve. The valve body, bonnet, and trim materials comply with the recommendations of NACE MR0175.
- **ASME Class 900**—Valve assembly is designed and specified for ASME B16.34 Class 900 service.
- Low Temperature Materials—Valve and actuator construction materials allow use in low temperature applications of –46° C.
- Field-Reversible Actuator—The Type D2 FloPro actuator can be converted in the field from

Air-to-Open to Air-to-Close actuator action. (Conversion to Air-to-Close actuator action requires removing four springs from the actuator casing configuration.) (Conversion to Air-to-Open actuator action requires adding four springs to the actuator casing configuration.)

- **Easy Installation**—Compact design allows installation where space is at a premium.
- Easy Maintenance—Screwed bonnet/body joint allows repair or maintenance with a minimum of tools and without removing the valve body from the piping system.

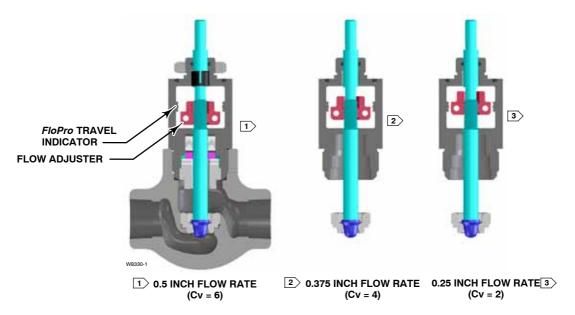


Figure 3. Travel and Flow Coefficients

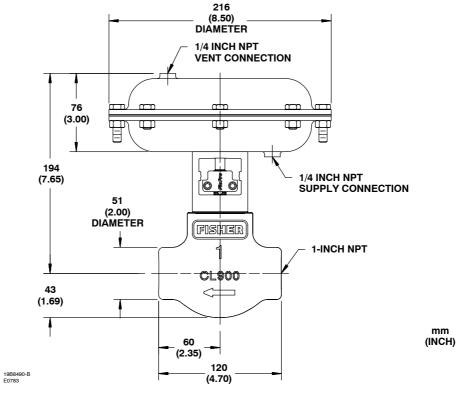


Figure 4. Type D2 Globe Valve Dimensions (Air-to-Open Configuration Shown)

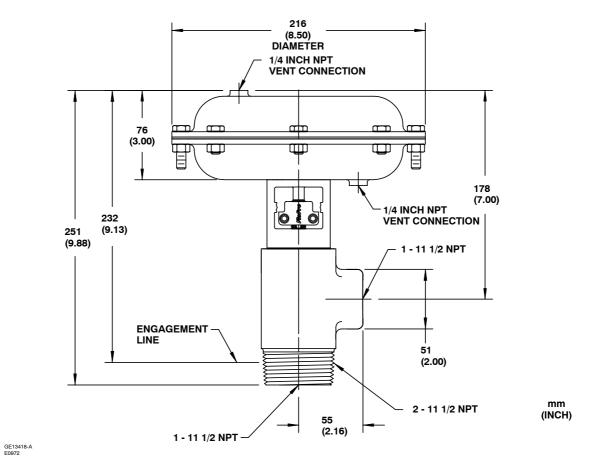


Figure 5. Type D2 Angle Valve Dimensions (Air-to-Open Configuration Shown)

4

51.2:*D2* December 2004

Specifications

Valve Assembly Pressure Class⁽¹⁾

ASME B16.34 Class 900

Temperature Range⁽¹⁾

155 bar from -46 to 93°C, and 150 bar at 149°C. (2250 psig from -50 to 200°F, and 2185 psig at 300°F)

Maximum Allowable Pressure Drop(1)

Flow Down⁽²⁾

Maximum Inlet Pressure: 155 bar (2250 psig)
Maximum Outlet Pressure: 103 bar (1500 psig)

Flow Up

Maximum Inlet Pressure: 103 bar (1500 psig) Maximum Outlet Pressure: 103 bar (1500 psig)

Shutoff Classification

ANSI Class IV ANSI/FCI 70-2 and IEC 60534-4

Construction Materials

Valve Body and Bonnet: ASME SA 352 LCC

Stress relieved

Valve Plug and Seat: (R0006) Alloy 6 Valve Stem: (S31600) 316 SST O-Rings: (HNBR) Hydrogenated Nitrile

Packing: PTFE/Carbon PTFE

Packing Springs: (N07718) Inconel 718

Stem Bushing: (Ryton) PPS
Actuator Diaphragm: Nitrile/Polyester
Actuator Springs: Zinc-plated steel

Flow Characteristic

FloPro Characterized

Flow Coefficients

See figure 3

Port Diameter

13 mm (0.5 inch)

Maximum Travel

13 mm (0.5 inch)

Valve Travel Indications

See figure 3

Approximate Weight

Globe Valve Body: 7.7 kg (17 lb) Angle Valve Body: 8.2 kg (18 lb)

Dimensions

See figures 4 and 5

Material Temperature Capabilities

Valve Body Assembly: -46 to 149°C

(-50 to 300°F)

Actuator Assembly: -46 to 93°C (-50 to 200°F)

Bonnet/Body Connection

Screwed with leakoff bleed

Standard Actuator Configuration

The *D2 FloPro* actuator is an on-off spring-and-diaphragm.

Globe Valve Body: Supplied as either

Air-to-Open or Air-to-Close.

Angle Valve Body: Supplied as Air-to-Open only

Maximum Actuator Casing Pressure

2.8 bar (40 psig)

Minimum Required Actuator Casing Pressure

2.1 to 2.4 bar (30 to 35 psig)

Actuator Diaphragm Effective Area

194 cm² (30 square inches)

Actuator Pressure Connections

1/4 inch NPT female; see figure 4 for locations

^{1.} The pressure or temperature limits in the referenced tables and any applicable ASME code limitations should not be exceeded. 2. Standard flow direction.

D2 FloPro Valve

Ordering Information

Note

Fisher does not assume responsibility for the selection, use, or maintenance of any product. Responsibility for proper selection, use, and maintenance of any Fisher product remains solely with the purchaser and end-user.

ENVIRO-SEAL, FloPro, and Fisher are marks owned by Fisher Controls International LLC, a member of the Emerson Process Management business division of Emerson Electric Co. The Emerson logo is a trademark and service mark of Emerson Electric Co. All other marks are the property of their respective owners. This product may be covered by one or more of the following patents: 5,129,625; 5,131,666; 5,056,757; 5,230,498; 5,299,812; 6,698,449 B2; 6,695,000 B2; and 6,769,666 or under pending patents.

The contents of this publication are presented for informational purposes only, and while every effort has been made to ensure their accuracy, they are not to be construed as warranties or guarantees, express or implied, regarding the products or services described herein or their use or applicability. We reserve the right to modify or improve the designs or specifications of such products at any time without notice.

Fisher does not assume responsibility for the selection, use or maintenance of any product. Responsibility for proper selection, use and maintenance of any Fisher product remains solely with the purchaser and end-user.

Emerson Process Management

Fisher

Marshalltown, Iowa 50158 USA Cernay 68700 France Sao Paulo 05424 Brazil Singapore 128461

www.Fisher.com

